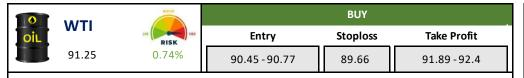
# **PMEX UPDATE**





The scrip is trading above its 200DMA. The RSI resides at 75.

<b>B</b> otta.	COLD	SERVICE OF	SELL					
105 105 959.9	GOLD	RISK	Entry	Stoploss	Take Profit			
	1,952.85	-0.03%	1961 - 1957	1.969.3	1947 - 1944			

1961 - 1957

1,969.3

1947 - 1944

The scrip is trading below its 50DMA. The RSI resides at 52.

PLATINU	DI ATINI IM		SELL			
	RISK	Entry	Stoploss	Take Profit		
	935.3	-0.42%	942 - 939	944.26	931 - 929	

The scrip is trading above its 50DMA. The RSI resides at 51.

	COPPER	MERCA	SELL				
臺灣	COPPER	RISK	Entry	Stoploss	Take Profit		
	3.76	-0.56%	3.7811 - 3.7729	3.81	3.7417 - 3.7335		

The scrip is trading below its 50DMA. The RSI resides at 45.

	SELL					
DOW Entry Stoploss	Take Profit					
34,918 -0.05% 35005 - 34971 35,152	34835 - 34820					

The scrip is trading above its 50DMA. The RSI resides at 51.8.



The scrip is trading above its 50DMA. The RSI resides at 79.

	GAS	HIDOM	BUY				
		RISK	Entry	Stoploss	Take Profit		
	2.73	-0.33%	2.693 - 2.712	2.65	2.761 - 2.812		

The scrip is trading above its 200DMA. The RSI resides at 54.

BESTINE STAND	SILVER	LEN RISK	SELL				
	SILVER		Entry	Stoploss	Take Profit		
	23.47	-0.13%	23.58 - 23.52	23.79	23.36 - 23.275		

The scrip is trading below its 200DMA. The RSI resides at 46.

	COTTON	Million	SELL					
(%)	COTTON	RISK	Entry	Stoploss	Take Profit			
4	87.78	0.88%	88.35 - 88.2	88.71	87.5 - 87.23			

The scrip is trading above its 200DMA. The RSI resides at 53.

The scrip is trading below its 50DMA. The RSI resides at 50.

	S&P 500	-0.08%	SELL				
			Entry	Stoploss	Take Profit		
	4,498		4512 - 4507	4,535	4490 - 4481		

Abbasi and Company (Private) Limited

<sup>\*</sup> The risk meter is the graphical representation of the probability of the success of the trading signal.

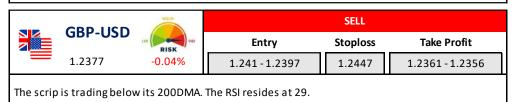
# PMEX UPDATE



NASDAO	IDN RISK	SELL					
NASDAQ		Entry	Stoploss	Take Profit			
15,393	-0.14%	15460 - 15431	15,562	15355 - 15337			
The scrip is trading above its 50DMA. The RSI resides at 49.							

	USD-JPY	HEELER	BUY					
	ו אנ-ענט	RISK	Entry	Stoploss	Take Profit			
	147.76	0.11%	147.48 - 147.6	147.00	148 - 148.1			
The scrip is trading above its 50DMA. The RSI resides at 61.								

210	ELID LICD	MERCON	SELL				
EUR-USD		RISK	Entry	Stoploss	Take Profit		
	1.0680	-0.09%	1.0705 - 1.0691	1.0733	1.0668 - 1.0661		
The scrip is trading below its 50DMA in 4H. The RSI resides at 37.							



### **Major Headlines**

# Oil prices edge higher as markets weigh supply tightness, Wall St gains in choppy trading ahead of Fed rate verdict demand woes

Global oil benchmark Brent crude traded marginally higher on Monday after flirting with \$95 a barrel earlier in the session, as markets weighed concerns about demand against expectations of a supply deficit stemming from Saudi Arabia and Russia's extended output cuts. Brent crude futures rose 79 cents to \$94.72 a barrel by 11:57 a.m. ET see more...

# Gold prices rise with Fed meet, government shutdown in focus USD/JPY declines as the USD consolidates ahead of the Fed GBP/USD sticking close to 1.24 in the calm before the Fed &

Gold prices rose on Monday as markets bet that the Federal Reserve will keep interest rates on hold this week, while growing fears of a U.S. government shutdown spurred some recent sessions see more...

Wall Street's main indexes rose on Monday in choppy trading as energy stocks tracked higher crude oil prices, while investors awaited the Federal Reserve's interest rate decision later this week. Energy was the top S&P 500 sector gainer, up 1.1%, as crude prices firmed near the \$95-per-barrel mark on tight supply. The uptick in crude prices threatens to keep inflation elevated even as a slew of recent stronger see more...

# meeting

At the start of the week, the USD/JPY saw some losses and It's a heavy showing for the GBP/USD pair this week with both (Fed) and Bank of Japan (BoJ) will see more...

### EUR/USD bumping towards 1.07 in Monday bullish bounce

The EUR/USD is shifting higher to kick off the new trading week, claiming ground that was recently lost in last week's backslide. The Euro (EUR) has managed to turn Monday into the green against the Greenback (USD) after opening the day near 1.0668, and the pair is currently tapping into the ceiling near 1.0700 It's going to be a Dollar-dominant week for the EUR/USD with see more...

# BoE storm

declined to 147.70, mainly driven by the USD trading the Federal Reserve (Fed) and Bank of England (BoE) on-deck safe haven demand. The yellow metal saw some gains in somewhat weak against its rivals. Both the Federal Reserve with interest rate calls slated for the midweek, and the Pound Sterling (GBP) is jostling see more...

Abbasiand Company (Private) Limited

<sup>\*</sup> The risk meter is the graphical representation of the probability of the success of the trading signal.

# **ECONOMIC CALENDAR**



Event	Dates	Time	Currency	Importance	Actual	Forecast	Previous
CPI (YoY) (Aug)	18-Sep-23	2:00 PM	EUR	High Volatility		5.30%	5.30%
Building Permits (Aug)	18-Sep-23	5:30 PM	USD	High Volatility		1.440M	1.443M
CPI (YoY) (Aug)	20-Sep-23	11:00 AM	GBP	High Volatility		7.10%	6.80%
Crude Oil Inventories	20-Sep-23	7:30 PM	USD	High Volatility			3.954M
FOMC Economic Projections	20-Sep-23	11:00 PM	USD	High Volatility			
FOMC Statement	20-Sep-23	11:00 PM	USD	High Volatility			
Fed Interest Rate Decision	20-Sep-23	11:00 PM	USD	High Volatility		5.50%	5.50%
FOMC Press Conference	20-Sep-23	11:30 PM	USD	High Volatility			
BoE Interest Rate Decision (Sep)	21-Sep-23	4:00 PM	GBP	High Volatility		5.50%	5.25%
Initial Jobless Claims	21-Sep-23	5:30 PM	USD	High Volatility		225K	220K
Philadelphia Fed Manufacturing Index (Sep)	21-Sep-23	5:30 PM	USD	High Volatility		-1	12
Existing Home Sales (Aug)	21-Sep-23	7:00 PM	USD	High Volatility		4.10M	4.07M
S&P Global Services PMI (Sep)	22-Sep-23	6:45 PM	USD	High Volatility		50.3	50.5

Source: Investing.com

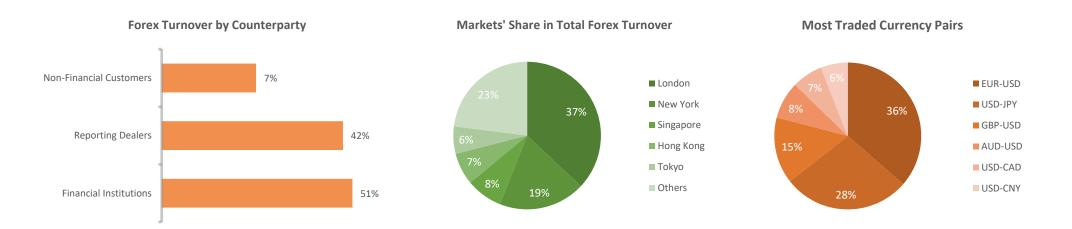
Abbasiand Company (Private) Limited

# **FOREX MARKETS' STATISTICS**





Note: This chart shows the normal forex trading times of all the major forex trading centers across the globe in Pakistan Standard Time.



Sources: ACPL Research, Forexmarkethours, Dailyfx, Ig

Abbasiand Company (Private) Limited 4

# **DISCLAIMER**

This report has been prepared by Abbasi and Company (Private) Limited and is provided for information purposes only. Abbasi and Company (Private) Limited (ACPL) is engaged in brokerage business of commodities futures in Pakistan and to provide the trading/ execution facility on Pakistan Mercantile Exchange (PMEX). There is risk of loss in trading in derivatives (futures). The author, directors and other employees of Abbasi and Company (Private) Limited and its affiliates cannot be held responsible for any loss in trading. Futures; futures on margin carries a high level of risk and may not be suitable for all investors. The high degree of leverage can work against the investor/ traders. Before deciding to invest in Commodity derivatives, you should carefully consider your investment objectives, level of experience, and risk appetite. The possibility exists that you could sustain a loss of some or all of your initial investment and therefore you should not invest money that you cannot afford to lose. You should be aware of all the risks associated with futures trading in commodities and other financial products. We take no responsibility for any loss made in investment on any instruments through us. In any event Abbasi and Company (Private) Limited, its affiliates, directors and employees cannot be held responsible for any loss in trading due to any problem in connectivity; failure of system; technical problem in the software or any other reason whatever.

All the reports/ recommendations/ trading calls/ opinions are advisory in nature and contains the opinions of the author, which are not to be construed as investment advices. The author, directors and other employees of Abbasi and Company (Private) Limited and its affiliates cannot be held responsible for the accuracy of the information presented herein or for the results of the positions taken based on the opinions expressed in the reports/ views from Abbasi and Company (Private) Limited. All the views/ recommendations/ trading calls and opinions are based on

Derivatives trading involve substantial risk. The valuation of the underlying may fluctuate, and as a result, clients may lose their entire original investment. In no event should the content of this research report be construed as an express or an implied promise, guarantee or implication by, or from, Abbasi and Company (Private) Limited that you will profit or that losses can, or will be, limited in any manner whatsoever. Past results are no indication of future performance. The information provided in this report is intended solely for informative purposes and is obtained from sources believed to be reliable. Information is in no way guaranteed. No guarantee of any kind is implied or possible where projections of future conditions are attempted. Investments in securities market are subject to market risks, read all the related documents carefully before investing.

All rights reserved by Abbasi and Company (Private) Limited. This report or any portion hereof may not be reproduced, distributed, or published by any person for any purpose whatsoever. Nor can it be sent to a third party without prior consent of Abbasi and Company (Private) Limited. Action could be taken for unauthorized reproduction, distribution, or publication.

The research analyst, primarily involved in the preparation of this report, certifies that (1) the views expressed in this report accurately reflect his/her personal views about the subject commodity/index /currency pair and (2) no part of his/her compensation was, is or will be directly or indirectly related to the specific recommendations or views expressed in this report.

### DISCLOSURE

Following exchange rates are used to convert investment and profit values:

- USD/PKR: 295.95
- JPY/PKR: 2

To arrive at our Target Price, Abbasi & Company (Private) Limited uses following methods:

- Technical Analysis
- Fundamental Analysis

Furthermore, profit and returns are inclusive of all expenses including PMEX Fee, ACPL Fee & Sales Tax

#### RESEARCH DISSEMINATION POLICY

Abbasi & Company (Private) Limited endeavors to make all reasonable efforts to disseminate research to all eligible clients in a timely manner through either physical or electronic distribution such as email, fax mail etc. Nevertheless, all clients may not receive the material at the same time.

### PREPARED BY

Haroon Abdul Razzaq Phone: (+92) 42 38302028 Ext: 116

Email: haroon@abbasiandcompany.com

### RESEARCH DEPARTMENT

6 - Shadman, Lahore Phone: (+92) 42 38302028; Ext: 116, 117 Email: research@abbasiandcompany.com web: www.abbasiandcompany.com

### **HEAD OFFICE**

6 - Shadman, Lahore Phone: (+92) 42 38302028 Email: support@abbasiandcompany.com web: www.abbasiandcompany.com